

# **USER GUIDE**

# Version 1.4c

BIOZONE has launched BIOZONE WORLD, a stunning new science content delivery platform. This new platform brings all of our digital resources together for easy access and an immersive teaching and learning experience.

BIOZONE WORLD incorporates your choice of digital replicas of our highly acclaimed print titles (see the 30+ titles on the last page of this document) together with our rich collection of online resources:

- Digital replicas of our books with student ability to answer free response questions
- Presentation slides
- 3D models
- curated OER videos
- links to third-party websites

This provides powerful and flexible options for delivering your school science programs.

# **CONTENTS**

	Page
BIOZONE World: Access and Licence Types	
Student Access	3
Teacher Access	3
<ul> <li>Teacher Only Access (PRINT book users)</li> </ul>	4
Quick Start Guide	
<ul> <li>Registering and Logging On</li> </ul>	5
Dashboard   Home Screen	6
Accessing a Book	
<ul> <li>Student Access Features</li> </ul>	7
TEACHER VIEW	7
Additional Features	8
Student Annotations and Markup	8
Access to Resources	
<ul> <li>Presentation Slides</li> </ul>	9
• 3D Models	9
Open Educational Resources Enrichment Content	10
Curated OER Videos	10
Web Links to OER websites	10
Language Translation - A New Experimental Feature	
How it Works	11
• Limitations	11
Assignments	
<ul> <li>Teacher Creating an Assignment</li> </ul>	12
<ul> <li>Student Answering an Assignment</li> </ul>	13
Teacher Grading an Assignment	14
Teacher View of Student Answers	15
Programs Available on BIOZONE WORLD	16

# **BIOZONE World: Access and Licence Types**

Access to BIOZONE WORLD is provided by purchase of institutional (school) licences to specific book titles (minimum purchase quantities apply).

► Teacher Only Access: For classes where students have print books only - see next page.

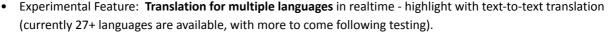


**Full Digital subscriptions** — Two licence types are provided with annual digital subscriptions:

## **Student Access**

Features a fully interactive digital replica of the print book:


- Students can **markup** and add **annotations** to any page in the book.
- Students can **answer questions online** and submit them to their teacher.
- Students can access digital resources for most activities, including:
  - Presentation slides
  - 3D models
  - Curated videos
  - Curated weblinks




### **Teacher Access**

**Free access** is provided for teachers of classes that have purchased student licences (minimum student licences purchased applies). Teachers have access to all the above digital resources *plus*:

- Use **Presentation Slides** lecture-style via an interactive whiteboard.
- Teacher can assign activities as time-sensitive coursework.
- Teacher can view, comment and grade student response to questions.
- Teacher has access to **model answers** display buttons. Display model answers at the click of a button (see image on right).
- Some questions have **offline components** (PDF file downloads). These will be provided in the resources list for the activity with a download link.
- Teacher can assign activities to classes or individual students.





# **TEACHER ONLY Access:** where students have **print books only**

**1 year complimentary access** to BIOZONE WORLD is provided for teachers when combined with the annual institutional (school) purchase of **printed Student Editions** of specific book titles (minimum purchase quantities apply).



Teacher has access to a digital copy of the book and can *display* on an **interactive whiteboard/data projector**, plus:

- Teacher access to real-time translation (see page 11)
- **Digital resources** for display (see pages 9-10), including:
  - Presentation slides
  - 3D models
  - Curated videos
  - Curated weblinks
- Ability to show/hide model answers ideal for a teacher-led discussion and students self-grading their own answers in their own print copies of the book.
- Teacher can also markup the page displayed to add their own additional notes, draw on the page and highlight text passages.

NOTE: For this type of **Teacher Only Access**, all references in this User Guide (pages 12-15) to features accessed by students, class setup, assignments and grading *do not apply*. This *free teacher access expires* if further annual purchases of the print book cease.



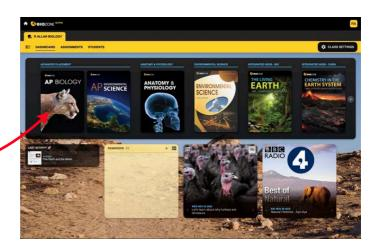
# **Quick Start Guide**

Go to the web site: world.BIOZONE.com

## **Registering and Logging On:**

Sign in to your account using one of three methods:

- 1. **SIGN IN**: Enter your registered **email address** and **password** (this may already have been set up by your school IT Admin)
- 2. **SIGN UP WITH CODE**: Enter a code supplied to you to enrol in the platform (if you have been provided one by your IT Admin).
- ROSTERING SERVICE: sign in with ClassLink or CLEVER (if your school is subscribed to these single sign-on integrations).
- 4. **HOME SCREEN**: Click on the book title cover you see here. Your licence may give you access to more than one book, so click the RIGHT ARROW button to show any additional titles out of sight.



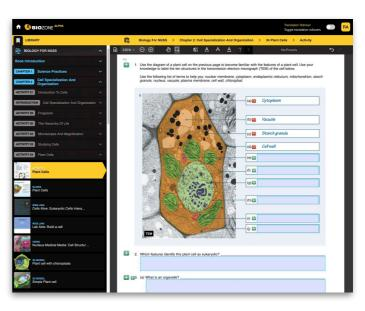
#### 5. EXPLORE THE BOOK:

Click on the chapter titles (blue), and then the individual activity titles (grey). This will display the pages of the book.

Your licence may provide limited access to some features. You should be able to view pages, and access the linked resources attached to each activity:

- Presentation Slides
- 3D Models
- Videos
- Weblinks

NOTE: Some weblinks and videos require to be opened in a new TAB in your browser.



# **Dashboard | Home Screen:**

Once logged in you will be presented with the Home Screen (depicted below). The home screen allows you to see the **Dashboard**.

#### **DASHBOARD** Displays:

Home: Navigate

back to the home

screen by clicking

logo or home icon

on the BIOZONE

- Book titles that are registered to your account
- Last Activity that you were working on or accessed
- Podcasts & RSS science news feeds from science journals and magazines
- Reminders for things like due dates for assignments.
- Assignments (allows teacher to set assignments, monitor student progress)
- Students (allows teacher to manage class lists)

than one class)

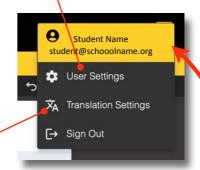
Translation Settings: Activate and

choose from a list of languages for on-screen translation from English.

Your Classes: Your Assignments: Allows teacher to set classes will show here activities as assignments to whole (you may have more classes or individual students.

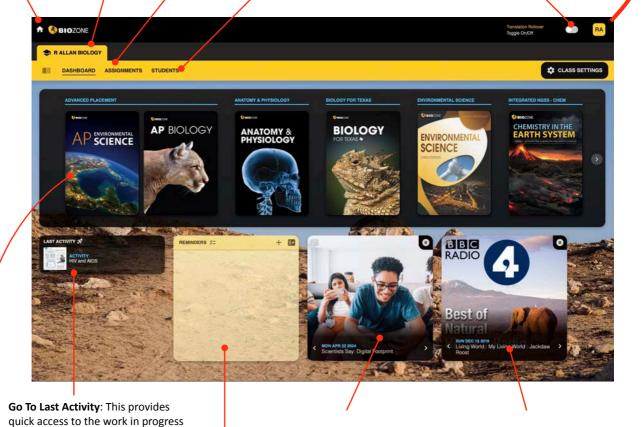
> Students: Lists students assigned to the class. Teachers can manage class lists and create groups.

User Settings: Turn ON/OFF dashboard feeds (podcasts and RSS news feeds).



**Account Details:** Show your licence, user preferences and ability to Log Out.

Translation Toggle: Once translation is activated, this slider switch allows you to turn translation on or off.



Titles Available: Access the books that are licensed to your account. Use left and right arrows to view more book titles attached to your account (that are hidden from view).

Reminders: Widget to create your own personal reminders or 'To Do' lists. **RSS Science News Feeds**: Access live news feeds to several science journals and magazines that are refreshed daily, including:

- Scientific American
- New Scientist
- Science News

Science Podcasts: Access live feeds to several science podcasts that are refreshed daily, including:

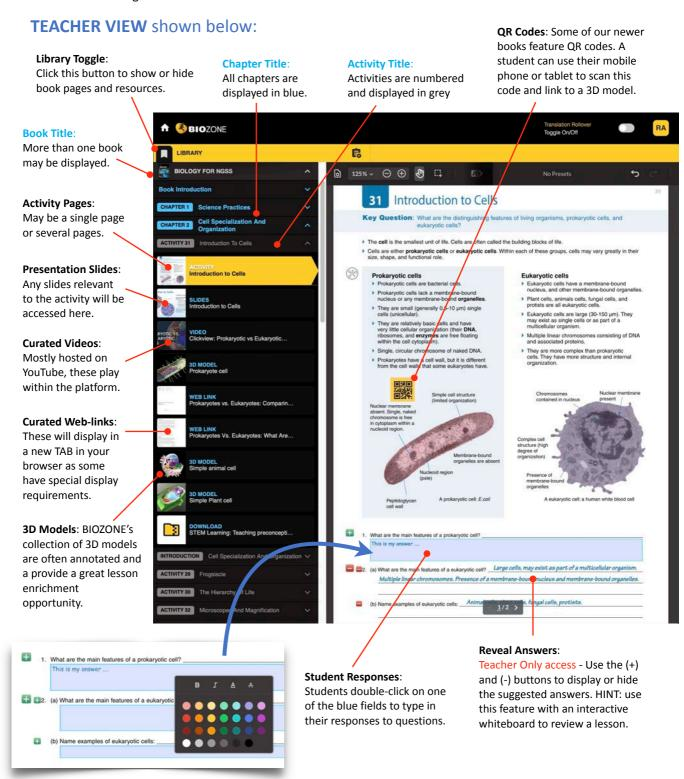
- BBC Radio 4
- Nature Journal

# **Accessing a Book**

When a student logs on to BIOZONE WORLD, the dashboard shows the book title attached to their account. Click on the book title to open the book and start exploring.

#### **Student Access** Features:

- Interactive Replicas of the printed books allow students to answer questions online ...
  - ... this forms a "Record of Work" and may be graded by the teacher (if desired).
- **Presentation Slides**: Many of the activities have a selection of presentation slides that can be used by the teacher to provide context and background notes for the students great for introducing a lesson or reviewing at the end.

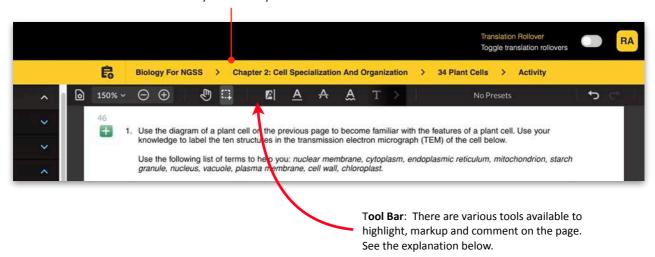


### **Additional Features**

Don't get lost - there is a clear roadmap of where you are currently in any title in BIOZONE World:



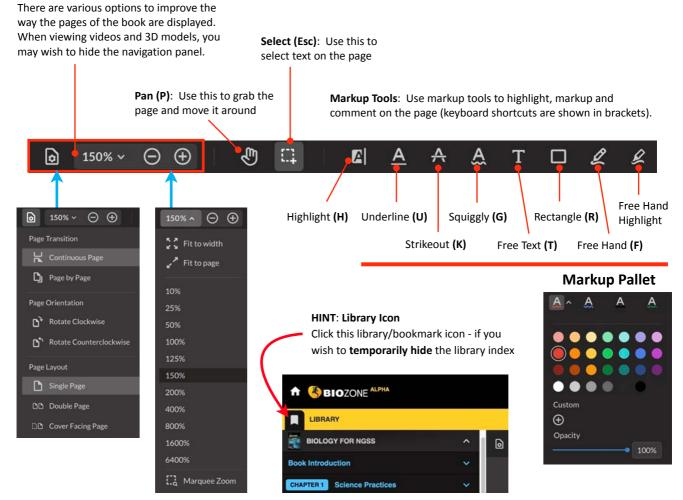
This shows you the path of where you are in any book



# **Annotations and Markup**

Students can add their own additional notes, draw on the page and highlight text passages.






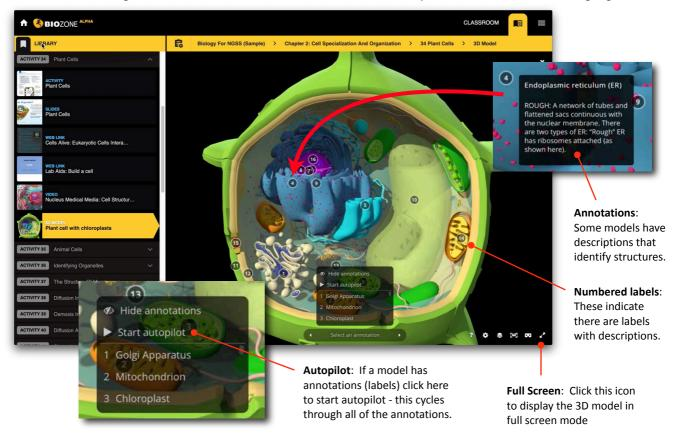
### **Access to Resources**

Excellent interactives are provided with direct access to BIOZONE's own proprietary resources:

• **Presentation Slides:** Hundreds of slides are provided for each book title. These are grouped to suit each activity. Not every activity has a slide, while some activities can have several slides. These may be used to introduce a lesson or during the review at the end of a lesson.

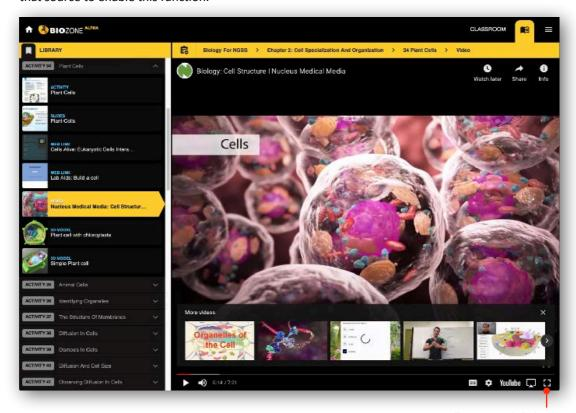


• **3D Models**: A rich collection of 3D models are provided for many activities. These create "engagement moments" for the student. Some are there for making a connection with the subject matter, while others provide detailed additional information - especially when the models are **annotated** with **descriptions**. Students can manipulate the models to understand structures, zooming in and out, and rotating them. Some models are also animated to illustrate a process or a behavior of a living organism.



# Open Educational Resources Enrichment Content

Curated OER Videos: BIOZONE has curated a comprehensive library of videos from third party
providers. Carefully selected and reviewed, these short videos can often add real value to a lesson.
Most video content is hosted by YouTube, therefore your school IT administrator must allow access to
that source to enable this function.



**Full Screen**: Click this icon to display the video full screen

• Web Links to OER websites: A variety of Open Educational Resources provide excellent material to enhance your lessons. BIOZONE has curated a useful collection to augment most lessons (the one shown below is an online simulation). Because many of these websites have specific requirements to function, they will always open in a new TAB in your browser. An example is shown below:



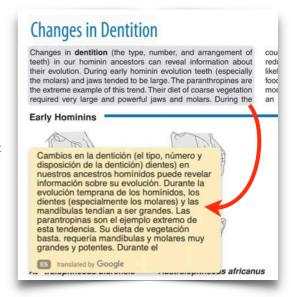
# **Language Translation** - A New Experimental Feature

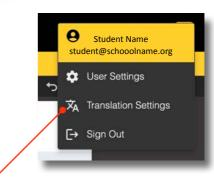
BIOZONE has released a *new experimental feature* - the realtime translation of highlighted (English) text into any of **150 other languages**, using the Google Translate service. The 25 most commonly requested languages are currently active. This feature is experimental because we wish to test the performance of the service with real customer data, as well as evaluate how well it performs as a solution to support English Language Leaners (ELL students). We will be seeking feedback from our customers about how well it is solving the problem: how to support English-language learners with such a diverse range of homeland languages.

#### **How it Works:**

1. Go to the top right hand corner of the screen and click on the User Account (here shown as RA).







**Language Translation**: Choose from a list of languages for on-screen translation from English.

- 2. Choose **Translation Settings**: to select which language (see panel right):
  - Currently 10 languages are available, with more to be added as soon as testing permits. You can change the language displayed at any time by going back to the Translation Settings. Click on the desired language.
- 3. Once activated, pointing the mouse at a text block in the book page will show the translated version on a nearby pop-up panel. A **slider switch** will appear at the top right-hand side of the screen. This allows you to turn OFF and turn back ON the translation function at any time.



#### **Limitations:**

- Translates only text from the book itself.
- **Does not translate student answers**, nor any annotations (notes) that the student applies.
- Does not translate the resources listed in the library (videos, 3D models, Websites).

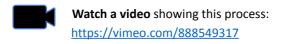


# **Assignments**

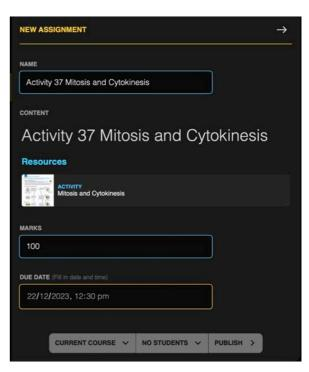
BIOZONE has developed a simple process for assigning activities in our books for students to do as timesensitive assignments. It is assumed that, *before you create assignments*, you have already had students assigned to your class, along with one or more book titles.

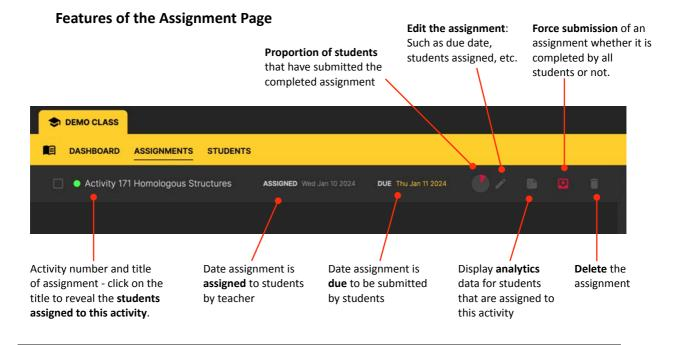
#### **Teacher Creates an Assignment:**

- 1. Navigate to the Activity Page in the book which you wish to assign to your students.
- 2. Click on the Assignments icon (circled right):
- 3. Set assignment details:
  - (a) Name or simply use the default activity.
  - (b) How many marks are to be assigned to this assignment (note this is optional, i.e. not graded).
  - (c) Set submission date and time required by students.
  - (d) Choose which class, or individual students are to be assigned.
  - (e) Either save as a DRAFT or PUBLISH.
- 4. Once the assignment has been created, it will appear in the list of assignments (see below).
- The teacher may edited various aspects of the assignment, such as dates and which students it is assigned to.



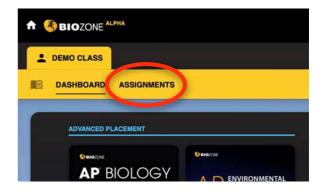




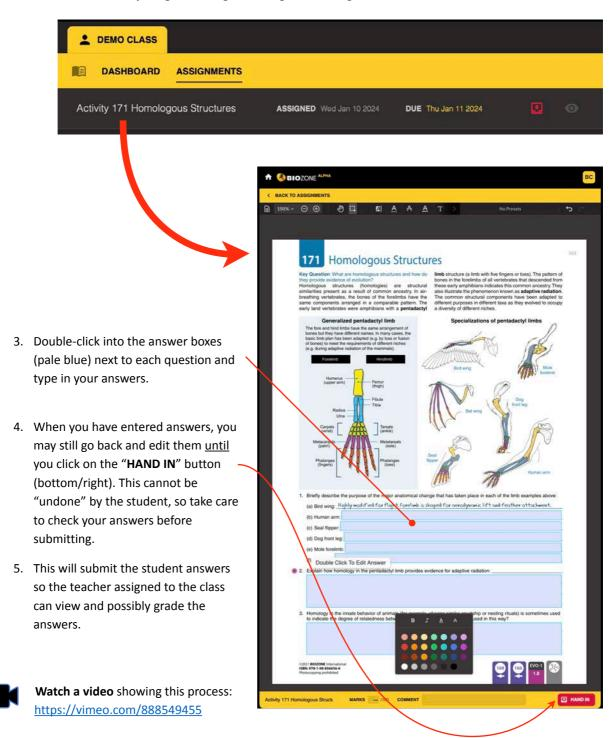


#### **Student Answering an Assignment:**

 From the Dashboard (Home screen) student clicks on the **ASSIGNMENTS** menu to see current activities assigned to them. The display will now show all current activities assigned to the student for completion.

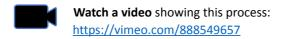


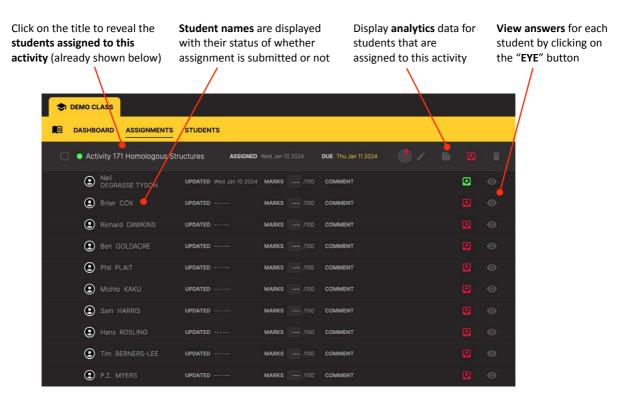
2. Click on the Activity assigned to begin working on the assignment.



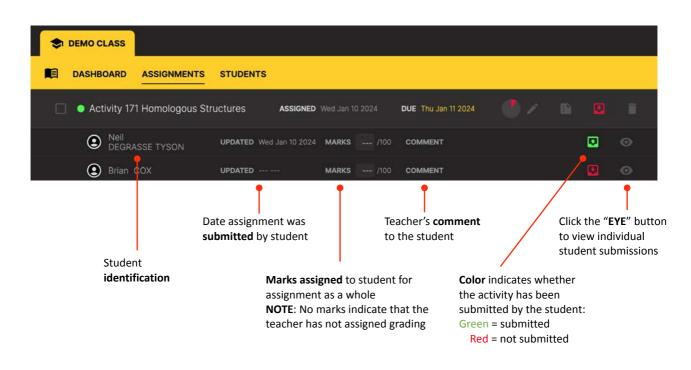
#### **Teacher Grading an Assignment:**

- 1. Click on the assignment name to see the entire list of students currently assigned the activity.
- 2. The list of students will show the status of their progress: whether they have submitted their assignment (or not), marks allocated (grading is optional), comment from the teacher.
- 3. Click on the "EYE" button to view individual student answers.



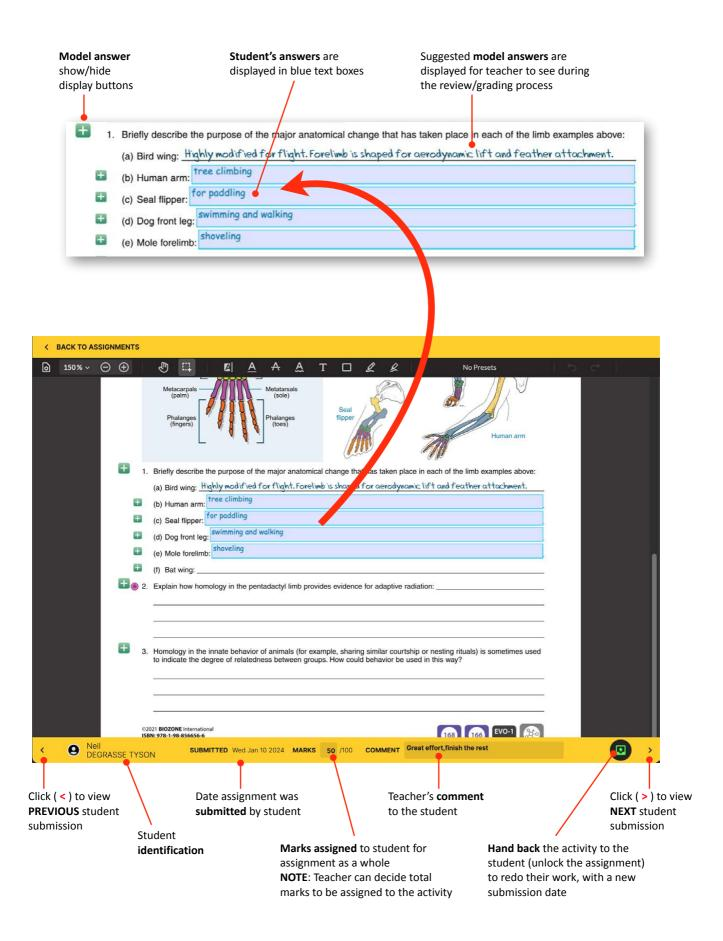


#### **Enlarged View of Above:**



#### **Teacher View of Student Answers**

HINT: Use the **PREVIOUS** and **NEXT** buttons at the bottom of the page to move quickly between each student in the class, and see how each student answered the same questions.




# **Programs Available on BIOZONE WORLD**


### **UNITED STATES**




























### **INTERNATIONAL**











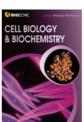












### **AUSTRALIA & NEW ZEALAND**





